



MISSION

Empowering lifelong learners to be engaged citizens who positively impact their local and global community.



VISION

"WE ARE COMMITTED TO CREATING A
CULTURE THAT CELEBRATES DIVERSITY,
ENCOURAGES SOCIAL AND EMOTIONAL
STUDENT GROWTH, EMPOWERS
RESILIENT LEARNERS, AND GENERATES
AUTHENTIC LEARNING EXPERIENCES.
THROUGH LEADERSHIP AND
COLLABORATION, WE WILL CULTIVATE
AN ENVIRONMENT WHERE STUDENTS,
STAFF, AND COMMUNITY BELONG AND
ALL DECISION-MAKING WILL BE IN THE
BEST INTEREST OF STUDENTS."



Viper Vow

I promise to show the Viper Core Values: Integrity, Responsibility, Leadership, Innovation, and Collaboration.

I am proud to be a Rodriguez Viper.

Established 2021 by RMS FANGS Students

slidesmania.

People You Need To Know

Carly Rogers Principal

Tamra Woods Assistant Principal

Dylan Taylor Assistant Principal

Chad Kirchoff Administrative Intern

Page Darragh 8th Grade and 7th Grade School Counselor

Stephani Mohon 6th Grade and 7th Grade School Counselor

Michael Rooney IMPACT Counselor


Misty Bennett Counselor Intern

Kimberly Henry Nurse

Destiny Gilmore Communities in Schools

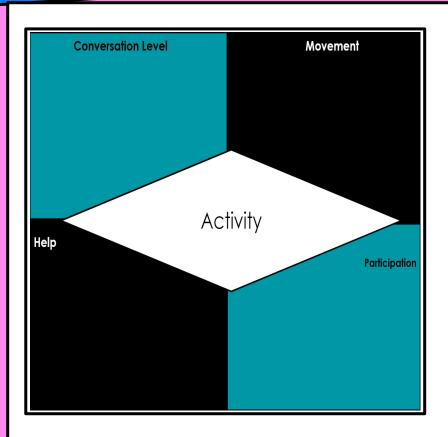
Regina Price After School Program (ACE)

Jamell Butler Student Resource Officer



RMS

PODS: 6-1 and 6-2



CHAMPS

We want your child to be successful!!



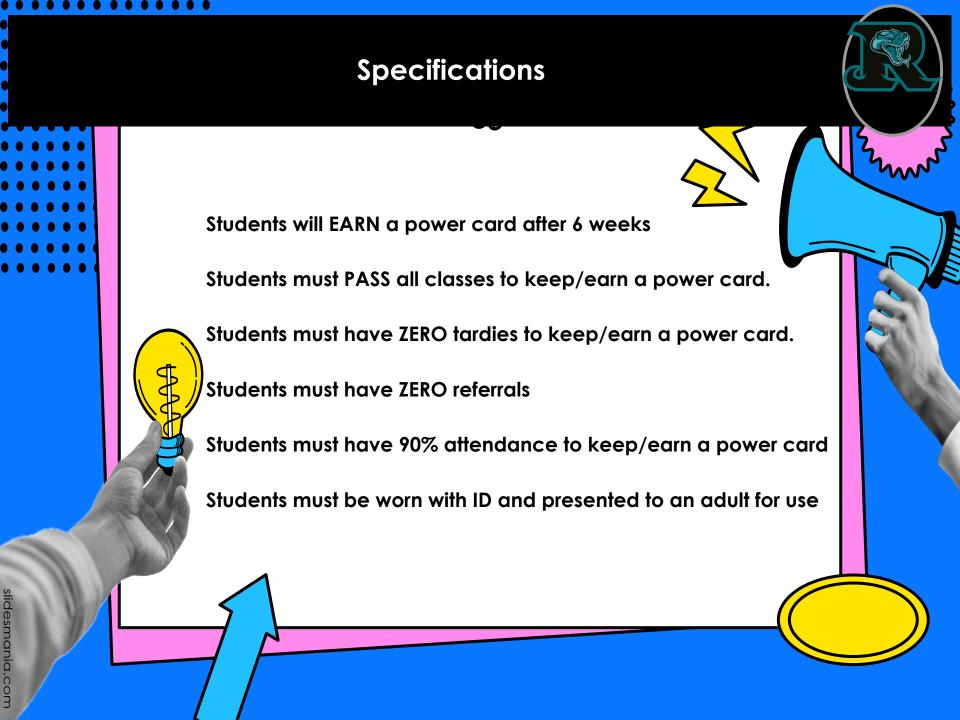
Recognizing/Incentivizing what your child is doing well.

Place behind your ID in the clear badge cover

Viper Power Card



Presented to





Home Access Center- (HAC)

HAC access and instructions

View student grades, schedule, missing assignments, and other pertinent information. Need assistance, please contact the registrar, Ms. Lina De La Cruz at 972-347-7010.

<u>ldelacruz@dentonisd.org</u>



RMS Website

Student Code of Conduct

Staff Directory Information

Policies

SCOC

RMS Faculty

Policies at a glance
Attendance
Acceptable Use

Single Sign-On Portal

Cafeteria

RMS Counselors

SSO

(HAC, CANVAS, SCHOOL LINKS)

Free & Reduced-Cost Meal Application

Make a Payment

Manage your Child's Meal Account

RMS Counseling
Services





6th BELL SCHEDULE

Zero Hour

1st period

2nd period

3rd period

8:15am— 8:36am

8:39am— 9:25am

9:28am— 10:14am

10:17am— 11:02am

A LUNCH

11:02am-11:32am

4th period

5th period

6th period

7th period

8th period

11:35am-12:20am

12:23pm-1:09pm

1:12pm— 1:58pm

2:01pm— 2:47pm

2:50pm— 3:35pm

Doors open at 7:45am

Only students allowed to remain in the building after hours must be under the supervision of a staff member.

slidesmania.con



Sample 6th Grade Schedule

Period	Course-Section	Description	Marking Periods	Days	Room	Teacher
10	MELAAR1 - 10	Advisory - All Grades	Q1,Q2	M,T,W,R,F	222	Bielman, Stephanie
1-2	MLA06R1 - 1	English LA / Reading 6	Q1,Q2	M,T,W,R,F	132	Casey, Lashan
3	MSC06R1 - 1	Science 6	Q1,Q2	M,T,W,R,F	231	Kennedy, Heather
4	MFAR111 - 3	Art 1	Q1,Q2	M,T,W,R,F	128	Bieniek, Shannon
5	MMA06H1 - 3	Math 6 Honors	Q1,Q2	M,T,W,R,F	236	Darden, Marcus
6	MPE06R1 - 1	PE Wellness 6	Q1,Q2	M,T,W,R,F	140	Taylor, Angela
7	MFB1CL1 - 2	Band 1 Clarinet	Q1,Q2	M,T,W,R,F	164	Osborne, Kassandra
8	MSS06R1 - 6	Contemporary World	Q1,Q2	M,T,W,R,F	135	King, Wesley





Zero Hour
1st period
2nd period
3rd period

BELL SCHEDULE

8:15am— 8:36am

8:39am— 9:25am

9:28am— 10:14am

10:17am— 11:02am

SIXTH GRADE

A LUNCH

11:02am-11:32am

4th period

11:35am-12:20am

5th period

12:23pm-1:09pm

6th period

7th period

8th period

<u>SEVENTH GRADE</u>

4th period

11:05am-11:50am

B LUNCH

11:50am-12:20pm

5th period

12:23pm-1:09pm

EIGHTH GRADE

4th period

11:05am-11:50am

5th period

11:53am-12:39pm


C LUNCH

12:39pm-1:09pm

1:12pm— 1:58pm

2:01pm— 2:47pm

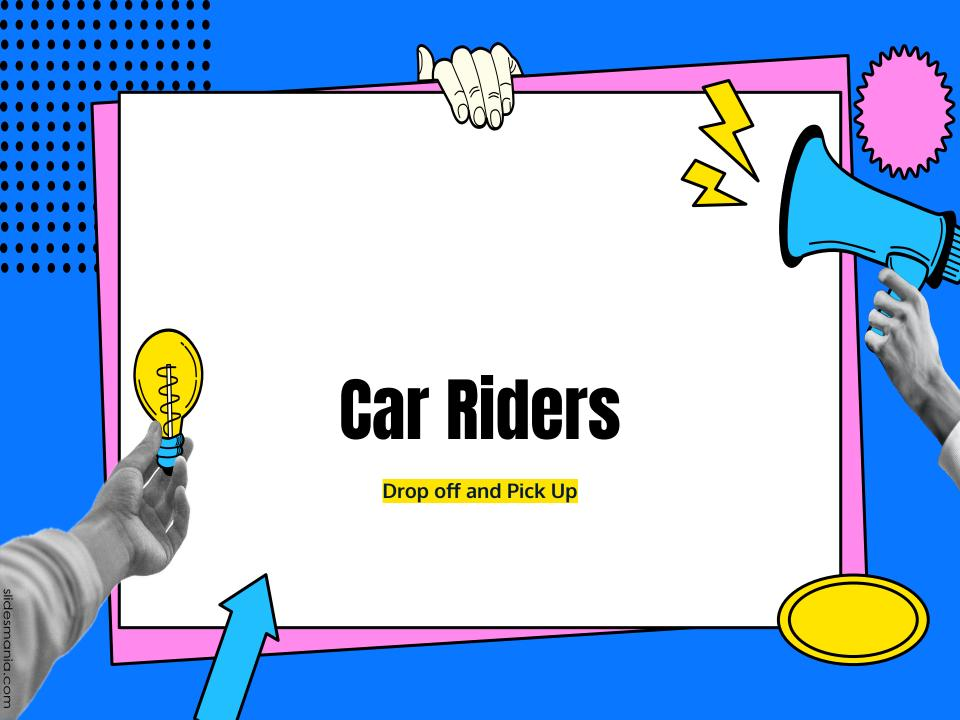
2:50pm— 3:35pm

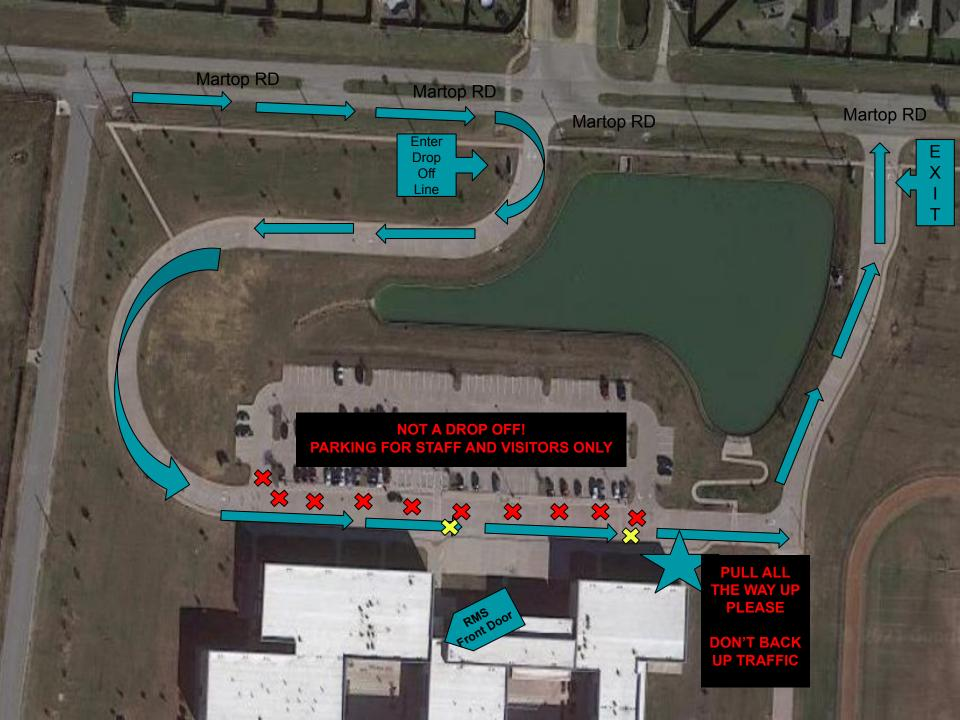


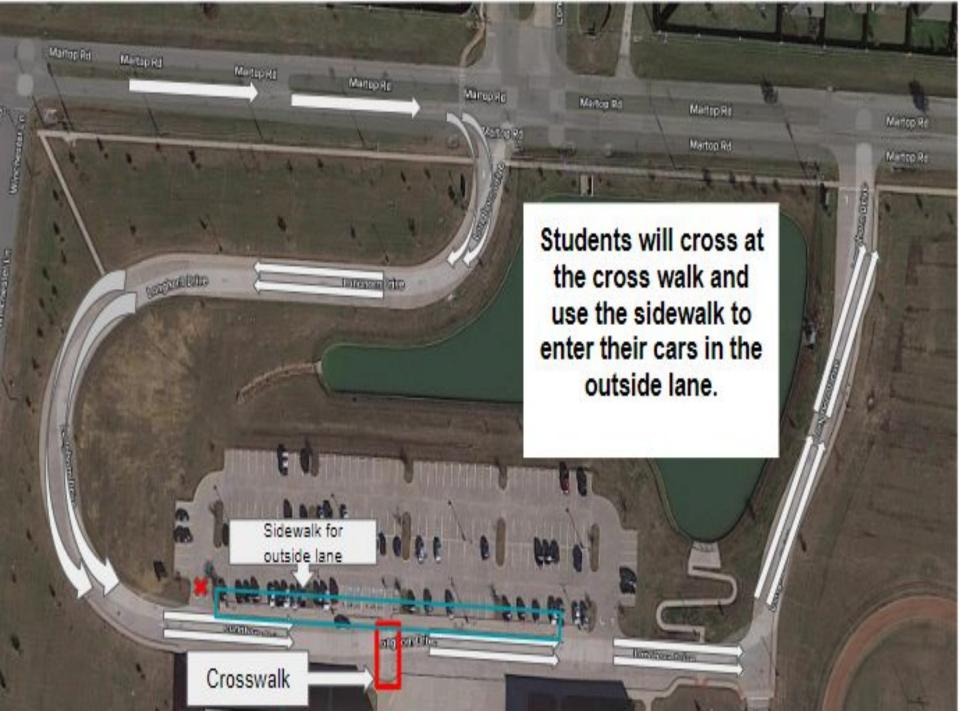
Sample Schedule

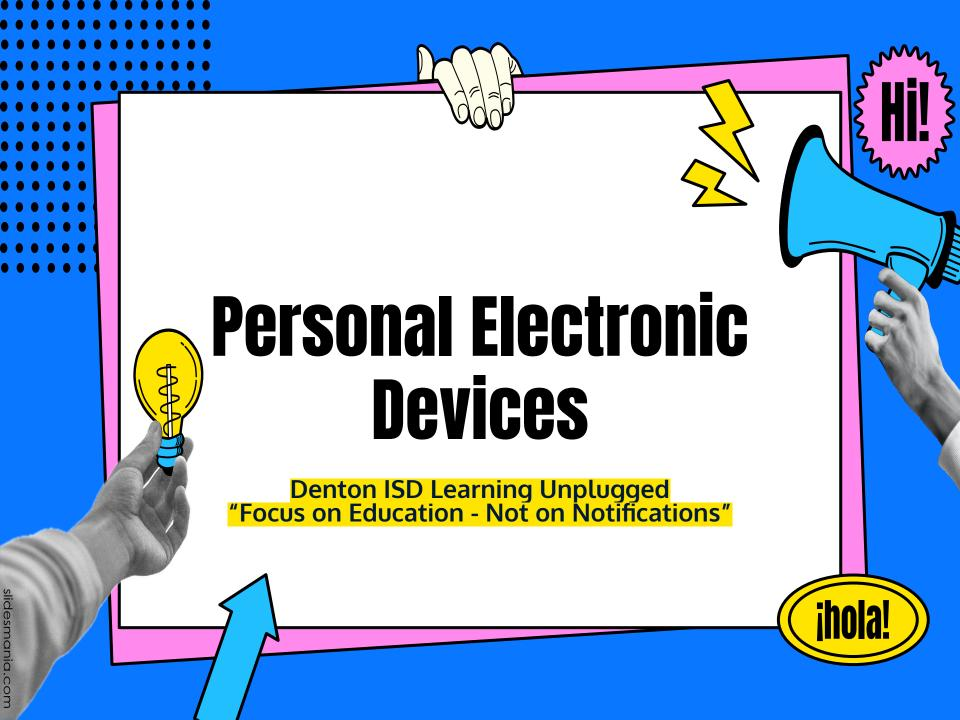


Period	Course-Section	Description	Marking Periods	Days	Room	Teacher
10	MELAAR2 - 41	Advisory - All Grades	Q3,Q4	M,T,W,R,F	150	Smith, Charles
1	MPE07B2 - 1	Athletics 7 Boys	Q3,Q4	M,T,W,R,F	150	Smith, Charles
2	MC622J2 - 2	Robotics 1	Q3,Q4	M,T,W,R,F	201	Kirchoff, Chadwick
3	MFAR222 - 3	Art 2	Q3,Q4	M,T,W,R,F	129	Daniels, Connie
4	MMA07R2 - 10	Math 7	Q3,Q4	M,T,W,R,F	225	Hardy, Vendetta
5	MSS07R2 - 2	Texas History 7	Q3,Q4	M,T,W,R,F	123	Depina, Darrien
6	MSC07R2 - 2	Science 7	Q3,Q4	M,T,W,R,F	121	Ayres, Kirby
7 - 8	MLA07R2 - 6	English LA / Reading 7	Q3,Q4	M,T,W,R,F	224	Sparks, Katelynn










Expanded Definition

Telecommunication devices are defined as devices that allow for electronic communications and the electronic exchange of data and information including voice, data, and video. Examples include, but are not limited to, computers, cell phones, smart phones, telephones, mobile devices, wireless devices, tablets, smart watches, laptops or any other electronic devices and related accessories (including, but not limited to wires, headphones/airpods, and ear buds) that transmits, receives, or stores digital media.





We want to connect with you!!

- Teams will communicate weekly
- HAC
- Counselor Newsletter
- RMS Website

- RMS FaceBook
- RMS Instagram
- Email- check email
 regularly. If you notice
 that you are not receiving
 emails please check your
 junk folder and ensure
 that the school has the
 correct email address for
 you.





Interaction with Peers

Biggest concern with transition into middle school

Finding your niche and making

connection

Making Friends

Learn appropriate conflict resolution skills

Understanding the differences between bullying and conflict



Conflict is a normal part of development.

Teaching students how to solve problems is a skill that can help them be successful in life.

Treat each other with respect

Actively listen, consider, and respect the other's point of view with empathy

Communicate your point of view calmly

Discuss multiple solutions

Focus on a solution that is a win-win for all

Seek help from an adult if an agreement can not be reached



Anonymous Reporting System

Rodriguez Middle School uses **STOPit**, an online and app-based system to empower students, parents, teachers and others to anonymously report anything of concern to school officials - from cyber-bullying to threats of violence or self-harm.

STOPit does more than just help schools address incidents and mitigate risk. STOPit will also help us go beyond reacting to bullying and inappropriate behavior, and instead start deterring it.

Click to Access STOPit Anonymous Reporting System





RMS is here to Help!





See the Nurse

Sign up if you are not feeling well. <u>The nurse</u> will call you down when she is available! If it's an emergency let your teacher know!

See a Counselor

Complete this form to refer yourself for counseling intervention and support. In an emergency, immediately let an adult know.





See CIS/Ms. Gilmore

Schedule a meeting with Ms. Gilmore. She will set up a meeting with you ASAP. It may not be immediate so please be patient.

Submit an Absence Note

Upload parent/doctor notes to excuse absences. Submit a parent note <u>within 3 days</u> of being absent. Doctor notes will be honored all year.





Report a Problem

Download the STOP!T app and use access code: 'RODRIGUEZ' to <u>anonymously</u> report incidents to your school. You can include text, video, and images.

Teacher Tutorial Schedule

Find a time to meet with your teacher before, during, or after school. This can be to retest, catch up on missing work, or review a specific unit.





WHAT DO YOU NEED?





See the Nurse

Sign up if you are not feeling well. <u>The nurse</u> will call you down when she is available! If it's an emergency let your teacher know!

See a Counselor

Complete this form to refer yourself for counseling intervention and support. In an emergency, immediately let an adult know.





See CIS/Ms. Gilmore

Schedule a meeting with Ms. Gilmore. She will set up a meeting with you ASAP. <u>It may</u> not be immediate so please be patient.

Submit an Absence Note

Upload parent/doctor notes to excuse absences. Submit a parent note <u>within 3 days</u> of being absent. Doctor notes will be honored all year.





Report a Problem

Download the STOP!T app and use access code: 'RODRIGUEZ' to <u>anonymously</u> report incidents to your school. You can include text, video, and images.

Teacher Tutorial Schedule

Find a time to meet with your teacher before, during, or after school. This can be to retest, catch up on missing work, or review a specific unit.







A few ways to help your child be successful

- Attend Back-to-School and Parent-Teacher
 Conferences
- Visit the School and Its Website
- Support Homework Expectations
- Send Your Child to School Prepared and Ready to Learn
- Instill Organization Skills

- Teach Study Skills
- Know the Disciplinary
 Policies
- Get Involved
- Take Attendance Seriously
- Make Time to Talk About School
- Keep Teachers and the School Informed About Your Concerns

